

Finansinspektionen (FI) publishes on a quartely basis the capital requirements of the largest Swedish banks and credit market companies under its supervision that have been categorised as Categories 1 and 2.^{1,2}This memorandum discloses these firms' capital requirements and capital ratios as at the end of the second quarter 2021.

At the end of 2020, new rules were introduced that change the application of capital requirements going forward. The risk assessments and accompanying capital requirements and liquidity requirements determined during FI's Supervisory Review and Evaluation Process (SREP) apply until new SREP decisions are made under the new regulation.

The following applies to the Q2 2021 capital requirements, as they are presented in this memorandum:

- 1. The capital allocation for Pillar 2 additional own funds requirements for concentration risk, interest rate risk and additional market risk and pension risk shall comply with the main rule introduced in Chapter 2, section 1a of the Supervision Act, i.e. three-fourths must be Tier 1 capital, of which three-fourths must be CET1 capital.
- 2. For other Pillar 2 additional own fund requirements, the capital allocation in the SREP decisions applies until further notice.
- 3. For the three major banks, the 2 per cent additional requirement for systemic risk in pillar 2 is removed. The O-SII buffer is changed to 1 per cent and added to the systemic risk buffer of 3 per cent.

The new regulation also includes pillar 2 guidance, a capital requirement which FI can use if a bank is deemed to need more capital to cover risks and manage future stressed situations in addition to the existing coverage from the minimum requirements, the additional own funds requirements and the combined buffer requirement. This requirement is not considered in this memorandum but will be included as decisions on pillar 2 guidance are taken for each institute respectively. For more information see the memorandum *New capital requirements for Swedish banks*.³

¹ FI categorises all credit institutions under its supervision on an annual basis. This categorisation enables FI to apply the guidelines issued by the European Banking Authority (EBA). A list of the credit institutions' supervision categories is available at the following link: https://www.fi.se/contentassets/0ba815d50b964a128b20e961f86da9ce/tillsynskategorisering-kreditinstitut-filialer-2021.pdf

² Klarna Bank have been categorised as an supervisory category 2 institution but since FI has not yet carried out a SREP where FI's methods for determining capital requirements in Pillar 2 are adapted they are not included in this memorandum. Further, Nordea Hypotek's and Danske Hypotek's capital requirements are not included in this memorandum even though they are categorised as Category 1 and Category 2 institutions respectively. This is because they are Swedish subsidiaries to foreign bank groups and in this memorandum only capital requirements and capital base at group level are published.

³ https://www.fi.se/contentassets/7638443691724cf195f9097b139362d4/nya-kapitalkrav-svenska-banker-20-20990-eng-fulln.pdf

FINANSINSPEKTIONEN 25 August 2021

Further, FI has decided on additional capital requirements for the banks' exposures in lending to the commercial real estate sector. The additional capital requirement corresponds to the difference between a risk weight determined by FI and a bank's actual average risk weight for exposures to the commercial real estate sector. FI has set the risk weight at 35 per cent for corporate exposures collateralised by commercial real estate and 25 per cent for corporate exposures collateralised by commercial residential properties. The additional capital requirement is applicable as of the fourth quarter 2020 for the banks where FI has conducted a SREP during the year.

On the 28th of June 2021 a parallel requirement was introduced in Pillar 1 which is set to be three per cent of the total leverage ratio exposure. The fulfilment of this requirement is presented in Figure 10-12 and Table 2.

Description of the calculations

The calculations of capital requirements refer to the second quarter of 2021 and are done on a group level. The Pillar 2 capital requirements are based on FI's latest overall capital assessment. For the concerned firms this includes the capital requirement for corporate exposures, which is presented in more detail in the memorandum FI:s supervision of banks' calculations of risk weights for exposure to corporates.⁴

The firms have made different choices regarding their handling of profit during the current year in the calculation of the capital adequacy ratio. This means that the own funds for the firms in this memorandum could either include or exclude the revenue recognised during the year based on whether the institutions have applied for and received authorisation from FI to include the recognised revenue following deductions for expected dividends.

The calculations in this memorandum are based on data reported to FI. The data was submitted to FI on August 11, 2021. The rounding of each component of the capital requirement may result in a discrepancy between the sum of all parts and the total capital requirement. The size of each component has been estimated as follows.

Risk exposure amount

The capital requirements are expressed as a percentage of the risk-weighted exposure amount (REA) June 30, 2021. FI has decided, within the framework of Article 458 of the CRR, on a risk weight floor for mortgages. The decision means that REA will increase for the companies that have Swedish mortgage exposures. The table below shows the REA and REA in accordance with the decision on supplements in accordance with Article 458.'

Table 1. Risk exposure amount

		whereof: REA
mSEK	RVE	article 458
SEB	754 768	108 697
SHB	744 288	194 877
Swedbank	688 517	233 906
Landshypotek	36 122	6 318
Länsförsäkringar Bank	114 261	56 873
SBAB	138 024	85 008
Skandiabanken	23 821	15 594
Sparbanken Skåne	33 756	4 091
Kommuninvest	2 764	0
SEK	84 533	0
Nordnet	15 280	0
Avanza	10 598	0

⁴ Memorandum published at fi.se 2016, FI Ref. 15–13020.

Minimum requirement, pillar 1

Eight per cent of total risk exposure amount. Covered by 75 per cent tier 1 capital whereof 75 per cent is CET1 capital.

In addition, there is a parallel requirement of three per cent of the leverage ratio exposure that should be covered by 100 per cent tier 1 capital.

Pillar 2 capital requirement

The Pillar 2 capital requirement is illustrated as an aggregate for each firm in Charts 1-6 and broken down into four components in Charts 7-9. These components are *Creditrelated concentration risk*, *Interest rate risk and additional market risk*, *Pension risk* and *Other Pillar 2 requirements*. The capital allocation for concentration risk, interest rate risk and additional market risk and pension risk shall comply with the main rule introduced in Chapter 2, section 1a of the Supervision Act, i.e. three-fourths must be Tier 1 capital, of which three-fourths must be CET1 capital. For other Pillar 2 additional own fund requirements, the capital allocation in the latest communicated SREP applies until further notice.

Other Pillar 2 requirements in turn is an aggregate of the Pillar 2 capital requirements, which are not presented individually. This contains risk elements such as market and credit risk that are not considered in Pillar 1 as well as, in certain cases, capital requirements for shortcomings in governance, risk management and control.

Other Pillar 2 requirements also includes the capital requirement for Norwegian mortgages, which Finanstilsynet in Norway has introduced as a measure under Pillar 1 for exposures to mortgages. This requirement contributes to higher capital requirements for Norwegian banks.

Swedish firms with exposures to Norwegian mortgages, instead of implementing the measures, will hold capital under Pillar 2 to match the increase in capital requirements from the Pillar 1 measures. The size of the capital requirement is set on an individual basis and is to be calculated by each firm in connection to their internal capital evaluation process (ICAAP) and, in turn, added to the other Pillar 2 requirements. Finanstilsynet has calculated the effect of these measures for the Norwegian domestic firms, which has resulted in risk weights of between 20 and 25 per cent. The calculation of the capital requirement for Norwegian mortgages must contain all capital requirements relating to Pillar 1, including the countercyclical capital buffer value for Norway. For the three major banks this includes the total capital buffer requirement associated with systemic risk.

O-SII-buffer

One per cent of the total risk-weighted amount for the major banks. Covered in its entirety by CET 1 capital.

Systemic risk buffer

Three per cent of the total risk-weighted amount for the major banks. Covered in its entirety by CET 1 capital.

Countercyclical capital buffer

As of 16 March 2020, Sweden applies a countercyclical buffer of 0 per cent. Other EEA countries' countercyclical buffer values are included in the analysis as they come into force.⁵

In compliance with Chapter 6, Section 5 of the Capital Buffer Act (2014: 966), Sweden also applies full reciprocity for non-EEA countries, as long as the countercyclical buffer for the country is less than 2.5 per cent and FI has not decided otherwise in compliance with Chapter 7, Sections 4 and 5. Covered in its entirety by CET 1 capital.

Capital conservation buffer

2.5 per cent of the total risk-weighted exposure amount. Covered in its entirety by CET 1 capital.

Capital planning buffer

FI's stress tests to determine the capital planning buffer have shown that the buffer exceeds 2.5 per cent for several firms. A buffer requirement in excess of the capital conservation buffer is therefore required for these firms. The methodology is further described in *Stress test methodology for determining the capital planning buffer* and *Capital requirements for Swedish banks*. ^{6,7}

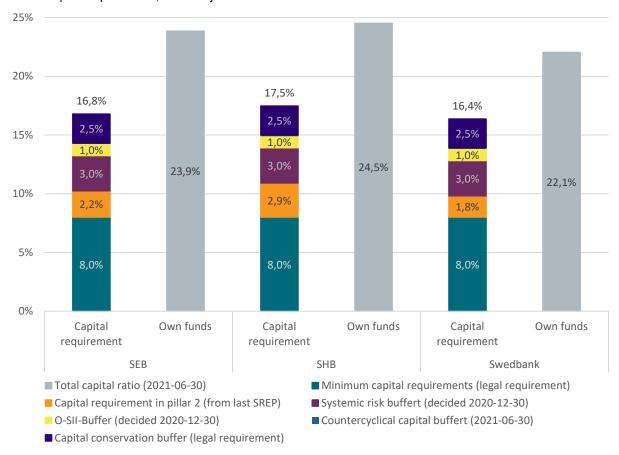
⁵ For an overview of the current countercyclical buffer rates, see ESRB's website: https://www.esrb.europa.eu/national_policy/ccb/applicable/html/index.en.html

⁶ Memorandum published at fi.se 2016, FI Ref. 15-11526

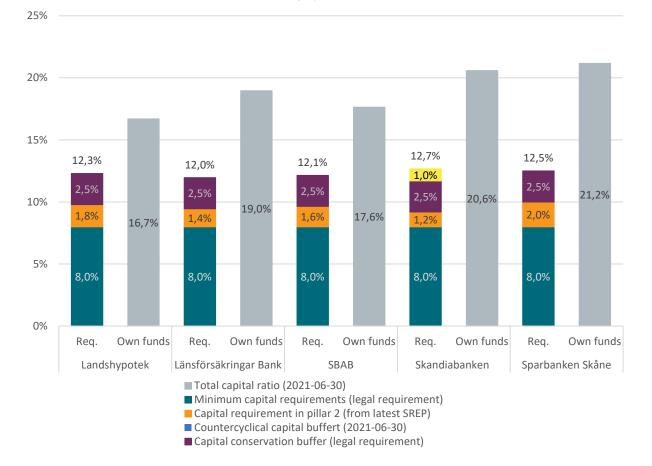
⁷ Memorandum published at fi.se 2014, FI Ref. 14–6258

25 maj 2021

1. Total capital requirements, three major banks

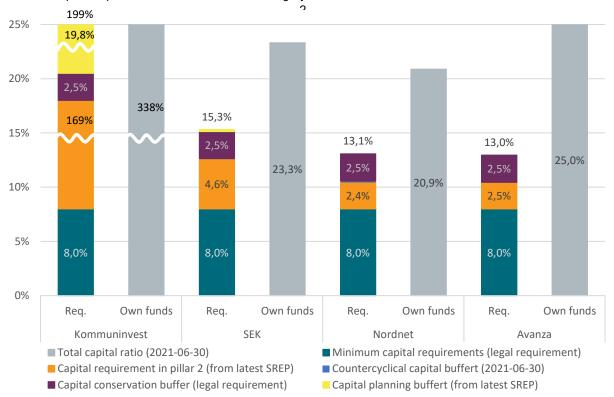


2. Total capital requirement, five of the firms in category 2

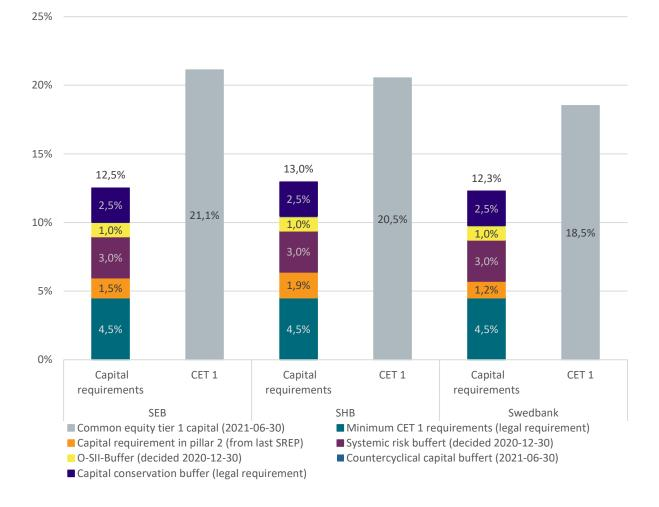


25 maj 2021

3. Total capital requirement four of the firms in category



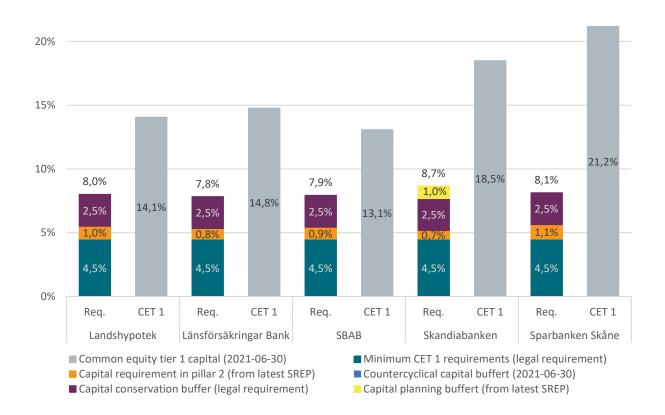
4. Common equity tier 1 capital (CET 1), three major banks



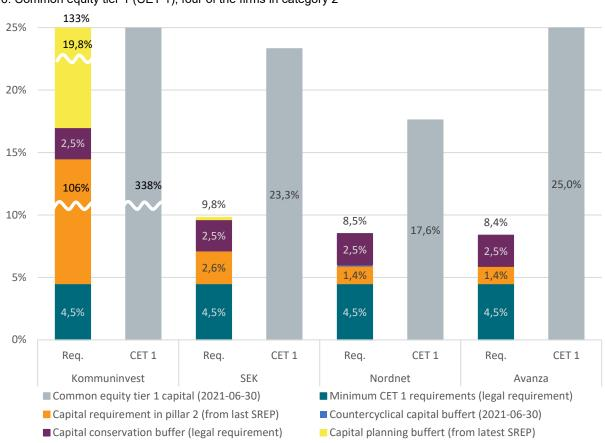
25 maj 2021

5. Common equity tier 1, five of the firms in category 2



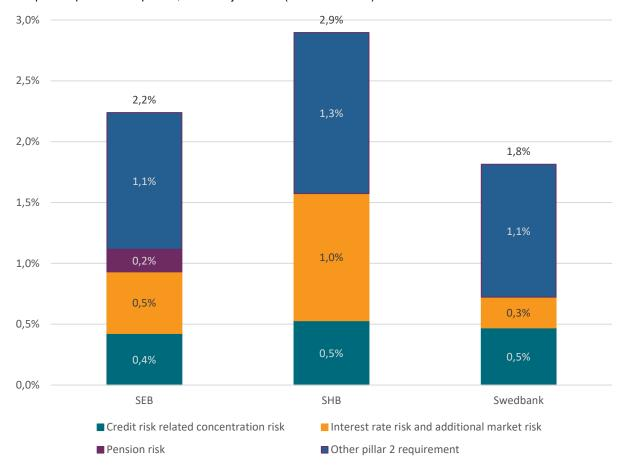


6. Common equity tier 1 (CET 1), four of the firms in category 2

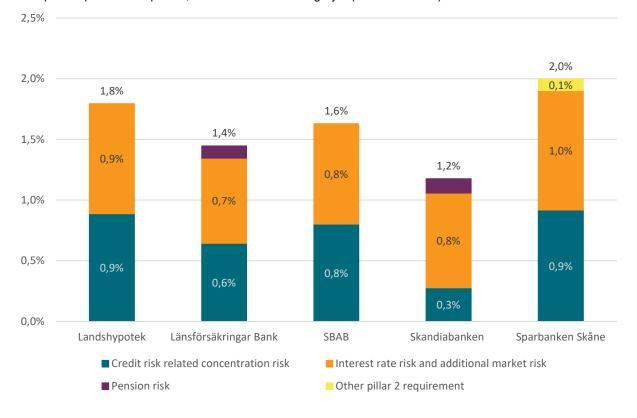


25 maj 2021

7. Capital requirement in pillar 2, three major banks (from last SREP)

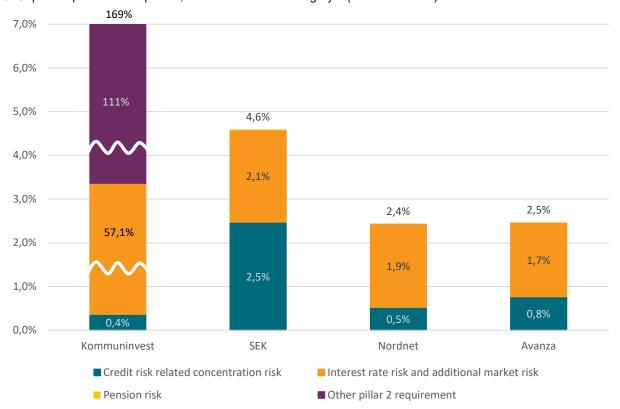


8. Capital requirement in pillar 2, five of the firms in category 2 (from last SREP)

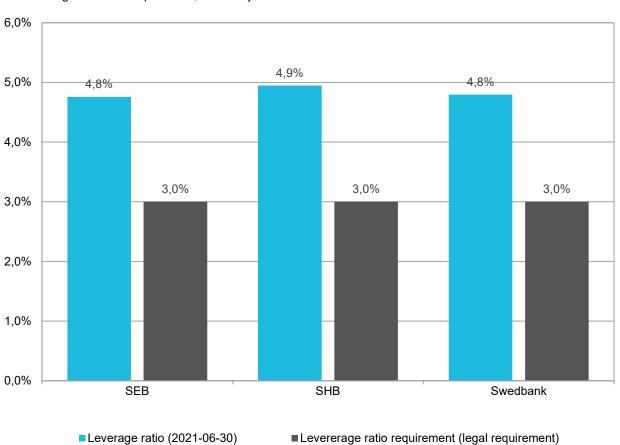


FINANSINSPEKTIONEN 25 maj 2021

9. Capital requirements in pillar 2, four of the firms in category 2 (from last SREP)

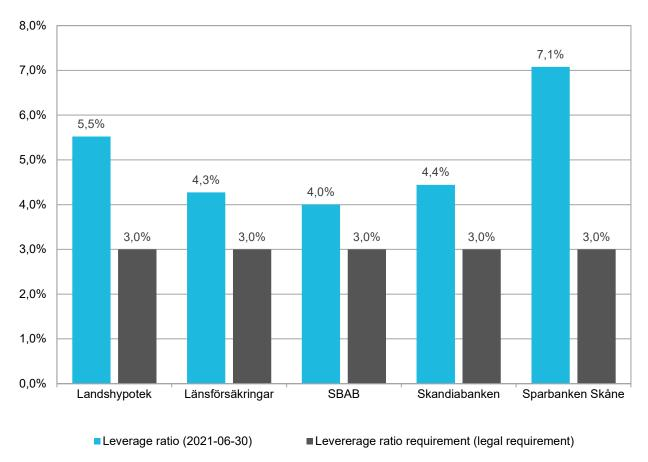


10. Leverage ratio and requirement, three major banks



25 maj 2021

11. Leverage ratio and requirement, five of the firms in category 2



12. Leverage ratio and requirement, four of the firms in category 2

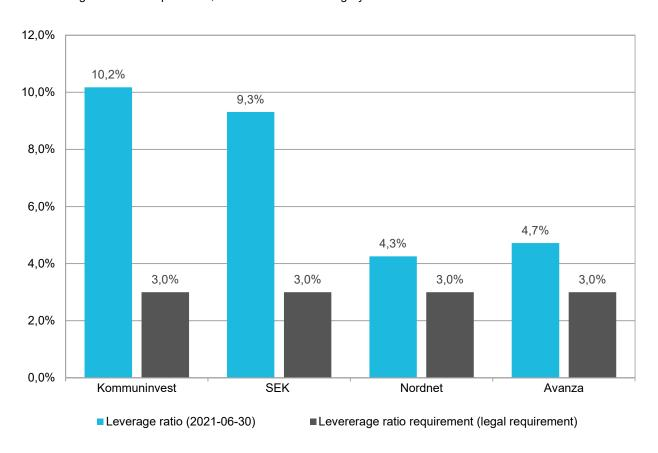


Table 2. Own funds, riskbased capital requirements and leverage ratio requirement 2021-06-30, mSEK Requirements marked in green are limiting for the bank 2021-06-30. Limiting requirement can change dependent on changes in the bank's riskveight amount or leverage exposues.

dependent on changes in the bank's riskveight amount or	leverage exposues	S	
SEB	Total	Tier 1	CET 1
Own funds	180 143	172 223	159 423
Risk-based capital requirment	126 819	107 498	94 521
Leverage ratio requirment		108 572	0
SHB	Total	Tier 1	CET 1
Own funds	182 578	165 555	152 867
Risk-based capital requirment	130 087	109 824	96 463
Leverage ratio requirment		100 355	0
Swedbank	Total	Tier 1	CET 1
Own funds	151 840	136 146	127 551
Risk-based capital requirment	112 589	95 695	84 367
Leverage ratio requirment		85 156	0
	T = T		057.4
Landshypotek	Total	Tier 1	CET 1
Own funds	6 027	5 539	5 075
Risk-based capital requirment	4 441	3 556	2 893
Leverage ratio requirment		3 009	0
Länsförsäkringar Bank	Total	Tier 1	CET 1
Own funds	21 669	19 079	16 879
	13 663		8 941
Risk-based capital requirment	13 003	10 965 13 395	0 941
Leverage ratio requirment		12 232	0
SBAB	Total	Tier 1	CET 1
Own funds	24 334	22 339	18 039
Risk-based capital requirment	16 760	13 437	10 945
Leverage ratio requirment		16 742	0
Skandiabanken	Total	Tier 1	CET 1
Own funds	4 902	4 402	4 402
Risk-based capital requirment	3 016	2 470	2 060
Leverage ratio requirment		2 973	0
Kommuninvest	Total	Tier 1	CET 1
Own funds	9 329	9 329	9 329
Risk-based capital requirment	5 497	4 277	3 683
Leverage ratio requirment		2 750	0
CEN	Total	Tion 1	CET 1
SEK Own funds	Total 19 710	Tier 1 19 710	CET 1
	19/101	19 / 101	19 710
Disk based conital requirement			
Risk-based capital requirment	12 939	10 279	8 283
Risk-based capital requirment Leverage ratio requirment			8 283
Leverage ratio requirment	12 939	10 279 6 348	8 283 0
Leverage ratio requirment Nordnet	12 939 Total	10 279 6 348 Tier 1	8 283 0 CET 1
Nordnet Own funds	12 939 Total 3 191	10 279 6 348 Tier 1 3 191	8 283 0 CET 1 2 691
Nordnet Own funds Risk-based capital requirment	12 939 Total	10 279 6 348 Tier 1 3 191 1 597	8 283 0 CET 1 2 691 1 298
Nordnet Own funds	12 939 Total 3 191	10 279 6 348 Tier 1 3 191	8 283 0 CET 1 2 691 1 298
Nordnet Own funds Risk-based capital requirment	12 939 Total 3 191	10 279 6 348 Tier 1 3 191 1 597	8 283 0 CET 1 2 691 1 298
Nordnet Own funds Risk-based capital requirment Leverage ratio requirment	12 939 Total 3 191 1 995	10 279 6 348 Tier 1 3 191 1 597 2 249	8 283 0 CET 1 2 691 1 298 0
Nordnet Own funds Risk-based capital requirment Leverage ratio requirment Avanza	12 939 Total 3 191 1 995 Total	10 279 6 348 Tier 1 3 191 1 597 2 249	8 283 0 CET 1 2 691 1 298 0 CET 1 2 647
Nordnet Own funds Risk-based capital requirment Leverage ratio requirment Avanza Own funds	12 939 Total 3 191 1 995 Total 2 647	10 279 6 348 Tier 1 3 191 1 597 2 249 Tier 1 2 647	8 283 0 CET 1 2 691 1 298 0

Table 2. Own funds, riskbased capital requirements and leverage ratio requirement 2021-06-30, mSEK Requirements marked in green are limiting for the bank 2021-06-30. Limiting requirement can change dependent on changes in the bank's riskveight amount or leverage exposues.

dependent on changes in the bank's riskveight amount of	r leverage exposues	i.	
SEB	Total	Tier 1	CET 1
Own funds	180 143	172 223	159 423
Risk-based capital requirement	126 819	107 498	94 521
Leverage ratio requirement		108 572	0
SHB	Total	Tier 1	CET 1
Own funds	182 578	165 555	152 867
Risk-based capital requirement	130 087	109 824	96 463
Leverage ratio requirement		100 355	0
Swedbank	Total	Tier 1	CET 1
Own funds	151 840	136 146	127 551
Risk-based capital requirement	112 589	95 695	84 367
Leverage ratio requirement		85 156	0
	T T		
Landshypotek	Total	Tier 1	CET 1
Own funds	6 027	5 539	5 075
Risk-based capital requirement	4 441	3 556	2 893
Leverage ratio requirement		3 009	0
			057.4
Länsförsäkringar Bank	Total	Tier 1	CET 1
Own funds	21 669	19 079	16 879
Risk-based capital requirement	13 663	10 965	8 941
Leverage ratio requirement		13 395	0
SBAB	Total	Tier 1	CET 1
Own funds	24 334	22 339	18 039
IKISK-DASEO CADITAL FEOURPMENT	16 760	13 <i>4</i> 37	10 945
Risk-based capital requirement	16 760	13 437 16 742	_
Leverage ratio requirement	16 760	13 437 16 742	_
1	16 760		_
Leverage ratio requirement		16 742	0 CET 1
Leverage ratio requirement Skandiabanken	Total	16 742 Tier 1	0 CET 1 4 402
Leverage ratio requirement Skandiabanken Own funds	Total 4 902	16 742 Tier 1 4 402	0 CET 1 4 402 2 060
Skandiabanken Own funds Risk-based capital requirement	Total 4 902	16 742 Tier 1 4 402 2 470	0 CET 1 4 402 2 060
Skandiabanken Own funds Risk-based capital requirement	Total 4 902	16 742 Tier 1 4 402 2 470	0 CET 1 4 402 2 060
Skandiabanken Own funds Risk-based capital requirement Leverage ratio requirement	Total 4 902 3 016	Tier 1 4 402 2 470 2 973	0 CET 1 4 402 2 060 0 CET 1
Skandiabanken Own funds Risk-based capital requirement Leverage ratio requirement Kommuninvest	Total 4 902 3 016 Total	Tier 1 4 402 2 470 2 973 Tier 1	0 CET 1 4 402 2 060 0 CET 1 9 329
Skandiabanken Own funds Risk-based capital requirement Leverage ratio requirement Kommuninvest Own funds	Total 4 902 3 016 Total 9 329	Tier 1 4 402 2 470 2 973 Tier 1 9 329	CET 1 4 402 2 060 0 CET 1 9 329 3 683
Skandiabanken Own funds Risk-based capital requirement Leverage ratio requirement Kommuninvest Own funds Risk-based capital requirement Leverage ratio requirement	Total 4 902 3 016 Total 9 329 5 497	Tier 1 4 402 2 470 2 973 Tier 1 9 329 4 277 2 750	CET 1 4 402 2 060 0 CET 1 9 329 3 683 0
Skandiabanken Own funds Risk-based capital requirement Leverage ratio requirement Kommuninvest Own funds Risk-based capital requirement Leverage ratio requirement	Total 4 902 3 016 Total 9 329 5 497 Total	Tier 1 4 402 2 470 2 973 Tier 1 9 329 4 277 2 750 Tier 1	CET 1 4 402 2 060 0 CET 1 9 329 3 683 0 CET 1
Skandiabanken Own funds Risk-based capital requirement Leverage ratio requirement Kommuninvest Own funds Risk-based capital requirement Leverage ratio requirement SEK Own funds	Total 4 902 3 016 Total 9 329 5 497 Total 19 710	Tier 1 4 402 2 470 2 973 Tier 1 9 329 4 277 2 750 Tier 1 19 710	CET 1 4 402 2 060 0 CET 1 9 329 3 683 0 CET 1 19 710
Skandiabanken Own funds Risk-based capital requirement Leverage ratio requirement Kommuninvest Own funds Risk-based capital requirement Leverage ratio requirement SEK Own funds Risk-based capital requirement	Total 4 902 3 016 Total 9 329 5 497 Total	Tier 1 4 402 2 470 2 973 Tier 1 9 329 4 277 2 750 Tier 1 19 710 10 279	CET 1 4 402 2 060 0 CET 1 9 329 3 683 0 CET 1 19 710
Skandiabanken Own funds Risk-based capital requirement Leverage ratio requirement Kommuninvest Own funds Risk-based capital requirement Leverage ratio requirement SEK Own funds	Total 4 902 3 016 Total 9 329 5 497 Total 19 710	Tier 1 4 402 2 470 2 973 Tier 1 9 329 4 277 2 750 Tier 1 19 710	CET 1 4 402 2 060 0 CET 1 9 329 3 683 0 CET 1 19 710 8 283
Skandiabanken Own funds Risk-based capital requirement Leverage ratio requirement Kommuninvest Own funds Risk-based capital requirement Leverage ratio requirement SEK Own funds Risk-based capital requirement Leverage ratio requirement	Total 4 902 3 016 Total 9 329 5 497 Total 19 710 12 939	Tier 1 4 402 2 470 2 973 Tier 1 9 329 4 277 2 750 Tier 1 19 710 10 279 6 348	CET 1 4 402 2 060 0 CET 1 9 329 3 683 0 CET 1 19 710 8 283 0
Skandiabanken Own funds Risk-based capital requirement Leverage ratio requirement Kommuninvest Own funds Risk-based capital requirement Leverage ratio requirement SEK Own funds Risk-based capital requirement Leverage ratio requirement Nordnet	Total 4 902 3 016 Total 9 329 5 497 Total 19 710 12 939 Total	Tier 1 4 402 2 470 2 973 Tier 1 9 329 4 277 2 750 Tier 1 19 710 10 279 6 348 Tier 1	CET 1 4 402 2 060 0 CET 1 9 329 3 683 0 CET 1 19 710 8 283 0 CET 1
Skandiabanken Own funds Risk-based capital requirement Leverage ratio requirement Kommuninvest Own funds Risk-based capital requirement Leverage ratio requirement SEK Own funds Risk-based capital requirement Leverage ratio requirement Nordnet Own funds	Total 4 902 3 016 Total 9 329 5 497 Total 19 710 12 939 Total 3 191	Tier 1 4 402 2 470 2 973 Tier 1 9 329 4 277 2 750 Tier 1 19 710 10 279 6 348 Tier 1 3 191	CET 1 4 402 2 060 0 CET 1 9 329 3 683 0 CET 1 19 710 8 283 0 CET 1 2 691
Skandiabanken Own funds Risk-based capital requirement Leverage ratio requirement Kommuninvest Own funds Risk-based capital requirement Leverage ratio requirement SEK Own funds Risk-based capital requirement Leverage ratio requirement Nordnet Own funds Risk-based capital requirement	Total 4 902 3 016 Total 9 329 5 497 Total 19 710 12 939 Total	Tier 1 4 402 2 470 2 973 Tier 1 9 329 4 277 2 750 Tier 1 19 710 10 279 6 348 Tier 1 3 191 1 597	CET 1 4 402 2 060 0 CET 1 9 329 3 683 0 CET 1 19 710 8 283 0 CET 1 2 691 1 298
Skandiabanken Own funds Risk-based capital requirement Leverage ratio requirement Kommuninvest Own funds Risk-based capital requirement Leverage ratio requirement SEK Own funds Risk-based capital requirement Leverage ratio requirement Nordnet Own funds	Total 4 902 3 016 Total 9 329 5 497 Total 19 710 12 939 Total 3 191	Tier 1 4 402 2 470 2 973 Tier 1 9 329 4 277 2 750 Tier 1 19 710 10 279 6 348 Tier 1 3 191	CET 1 4 402 2 060 0 CET 1 9 329 3 683 0 CET 1 19 710 8 283 0 CET 1 2 691 1 298
Skandiabanken Own funds Risk-based capital requirement Leverage ratio requirement Kommuninvest Own funds Risk-based capital requirement Leverage ratio requirement SEK Own funds Risk-based capital requirement Leverage ratio requirement Nordnet Own funds Risk-based capital requirement Leverage ratio requirement Leverage ratio requirement Leverage ratio requirement	Total 4 902 3 016 Total 9 329 5 497 Total 19 710 12 939 Total 3 191 1 995	Tier 1 4 402 2 470 2 973 Tier 1 9 329 4 277 2 750 Tier 1 19 710 10 279 6 348 Tier 1 3 191 1 597 2 249	CET 1 9 329 3 683 0 CET 1 19 710 8 283 0 CET 1 2 691 1 298
Skandiabanken Own funds Risk-based capital requirement Leverage ratio requirement Kommuninvest Own funds Risk-based capital requirement Leverage ratio requirement SEK Own funds Risk-based capital requirement Leverage ratio requirement Nordnet Own funds Risk-based capital requirement Leverage ratio requirement Leverage ratio requirement	Total 4 902 3 016 Total 9 329 5 497 Total 19 710 12 939 Total 3 191 1 995 Total	Tier 1 4 402 2 470 2 973 Tier 1 9 329 4 277 2 750 Tier 1 19 710 10 279 6 348 Tier 1 3 191 1 597 2 249 Tier 1	CET 1 4 402 2 060 0 CET 1 9 329 3 683 0 CET 1 19 710 8 283 0 CET 1 2 691 1 298 0 CET 1
Skandiabanken Own funds Risk-based capital requirement Leverage ratio requirement Kommuninvest Own funds Risk-based capital requirement Leverage ratio requirement SEK Own funds Risk-based capital requirement Leverage ratio requirement Leverage ratio requirement Nordnet Own funds Risk-based capital requirement Leverage ratio requirement Leverage ratio requirement Avanza Own funds	Total 4 902 3 016 Total 9 329 5 497 Total 19 710 12 939 Total 3 191 1 995 Total 2 647	Tier 1 4 402 2 470 2 973 Tier 1 9 329 4 277 2 750 Tier 1 19 710 10 279 6 348 Tier 1 3 191 1 597 2 249 Tier 1 2 647	CET 1 4 402 2 060 0 CET 1 9 329 3 683 0 CET 1 19 710 8 283 0 CET 1 2 691 1 298 0 CET 1 2 647
Skandiabanken Own funds Risk-based capital requirement Leverage ratio requirement Kommuninvest Own funds Risk-based capital requirement Leverage ratio requirement SEK Own funds Risk-based capital requirement Leverage ratio requirement Nordnet Own funds Risk-based capital requirement Leverage ratio requirement Leverage ratio requirement	Total 4 902 3 016 Total 9 329 5 497 Total 19 710 12 939 Total 3 191 1 995 Total	Tier 1 4 402 2 470 2 973 Tier 1 9 329 4 277 2 750 Tier 1 19 710 10 279 6 348 Tier 1 3 191 1 597 2 249 Tier 1	4 402 2 060 0 CET 1 9 329 3 683 0 CET 1 19 710 8 283 0 CET 1 2 691 1 298 0